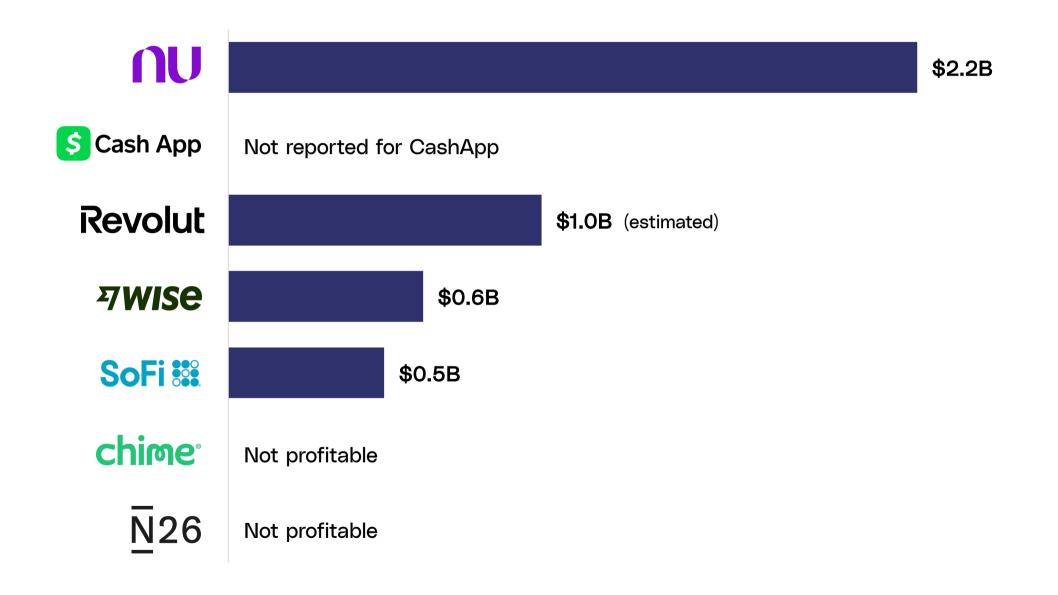


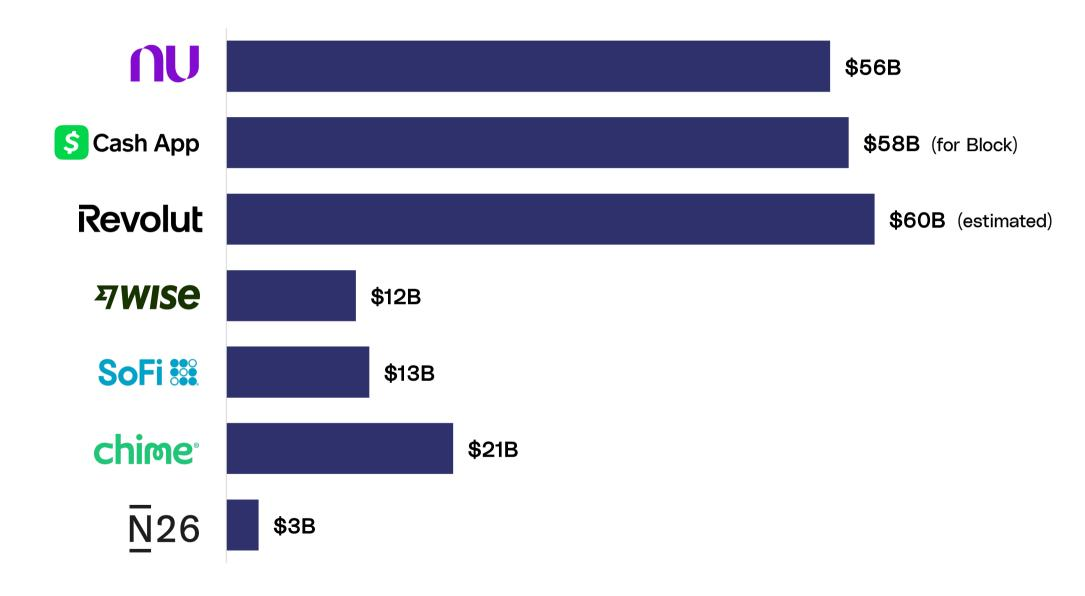
× Multiples

Neobanks Deep Dive: Pre-Tax Profit in 2024



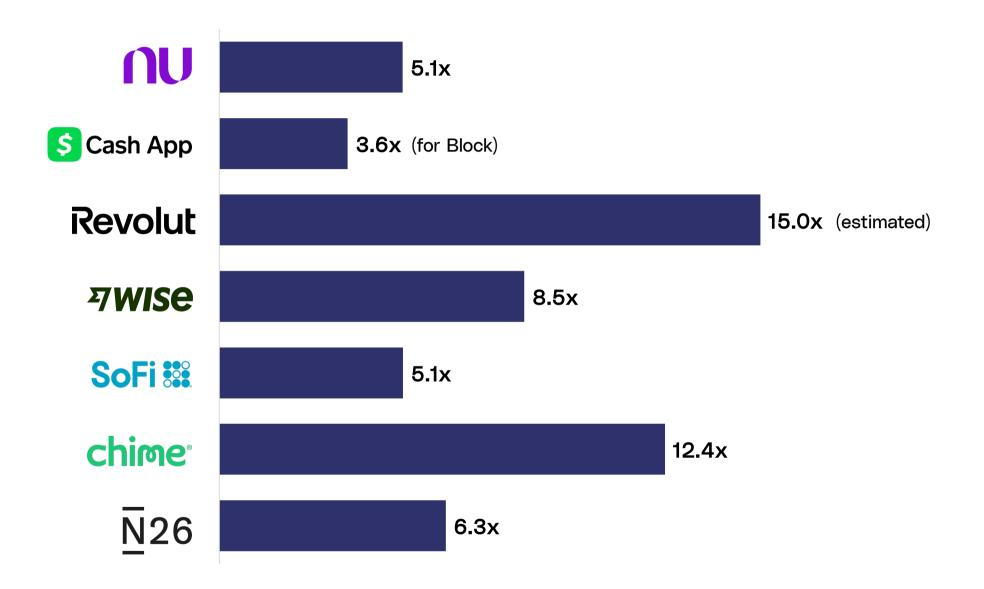






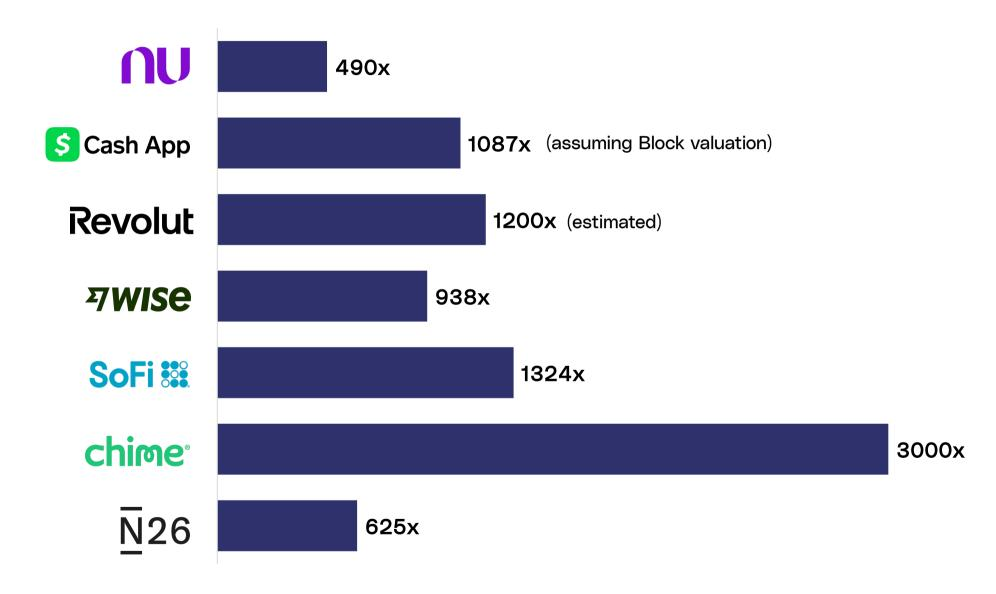






× Multiples

Neobanks Deep Dive: Implied EV/Users



Access all data at multiples.vc

× Multiples

: Multiples

multiples.vc

| | | | | | | | Revenue | | |
|-----------|------------|------------------------|------|------------|-------|---------|---------------|-------|------|
| | | | | EV/Revenue | | | Growth EV/EBI | | |
| Company 🖨 | | | 25 🖨 | 26 🖨 | 27 🖨 | 25-27 🖨 | 25 🖨 | 26 | |
| | | Booking Holdings | BKNG | 6.1x | 5.6x | 5.2x | 9% | 17.1x | 15.2 |
| | A | Arista Networks | ANET | 17.9x | 15.2x | 11.3x | 26% | 40.3x | 33.8 |
| | \bigcirc | Charter Communications | CHTR | 2.7x | 2.6x | 2.6x | 1% | 6.4x | 6.2 |
| | | Fiserv | FI | 6.9x | 6.4x | 5.9x | 8% | 14.4x | 13.1 |
| | ୭ | Nippon Telegraph | 9432 | 1.5x | 1.5x | 1.5x | 3% | 6.1x | 5.9 |
| | ٨ | American Tower | AMT | 12.7x | 12.1x | 11.4x | 6% | 19.0x | 17.9 |
| | allin | Equinix | EQIX | 11.2x | 10.3x | 9.3x | 10% | 23.2x | 20.9 |
| | P | Recruit Holdings | 6098 | 4.1x | 3.8x | 3.7x | 5% | 20.9x | 18.8 |
| | 8 | Spotify | SPOT | 5.1x | 4.4x | 3.9x | 14% | 37.4x | 29.5 |
| | M | Moodys | MCO | 12.3x | 11.3x | 10.5x | 8% | 24.9x | 22.8 |
| | | Amphenol | APH | 5.3x | 4 8x | 4 0x | 15% | 19 9x | 18.2 |